AutoAbility Mount World Unlimited

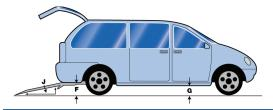


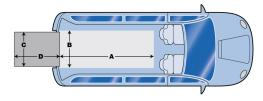
Current Available Models:

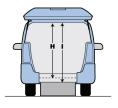
- Chrysler
 - Dodge
- Volkswagen
 - Toyota

www.AutoAbility.com

Specifications







REAR LOADING RAMPS

Key	Description	Chrysler/Dodge/VW	Chrysler/Dodge/VW
		Short Cut	Long Cut
Α	Lowered Floor Length	62"	100"
В	Lowered Floor Width	35"	35"
С	Usable Ramp Width	34"	34"
D	Over All Ramp Length (Bi-Fold)	60"	60"
Е	Distance between Mid-row Seats	N/A	26"
F	Ground Clearance at Rear Frame	8"	8"
G	Ground Clearance at Skid Plate	7.5"	6"
Н	Interior Head Room at Center	58.5"	58.5"
	Rear Entrance Head Room (ADA)	56"	56"
J	Rear Ramp Angle (ADA)	9.56°	9.56°





























- ADA compliance is standard on all AutoAbility conversions
- All vehicle conversions are crash tested and meet or exceed all Federal Safety Standards
- First 34" wide useable ramp with 4" side rails
- Fits 99% of all wheelchairs and scooters
- 100% compliance with vehicle manufacturers' Gross Vehicle Weight Rating
- Built in crumple zone provides for added occupant safety
- 5 year/ 50,000 mile limited warranty on conversion
- Vehicles in stock for immediate delivery
- Nationwide network of mobilty dealers

AutoAbility

Your World Unlimited

WWW.AutoAbility.com

888.592.5995